


CK-FOSC-144F

TECHNICAL SPECIFICATION (Fiber Optic Splice Closure)



TKS-FOM-20: 12F TKS-FOM-21: 24F TKS-FOM-22: 48F TKS-FOM-23: 96F



FEATURES

- Suitable for aerial, manhole, underground duct and direct burial applications.
- Craft friendly for ease of use and maintenance.
- Re-enterable and require minimum of excess material when re-sealing, and suitable for straight & branch configuration.
- Capable of accepting from 5.5mm to 18mm range of cable size.
- Kit has a capacity to accommodate splice organizers which accept all types of fiber optic splice (mechanical, fusion, or multi-fiber array).
- Easy to open and re-enter for maintenance and cable repair, and also able to control minimum fiber bending radius of 30mm.
- Closure does not require filling compound.
- The organizer hardware is constructed of stainless steel or material that no Hydrogenproducing metallic corrosion can develop to cause fiber attenuation.
- The closure organizers are suitable for at least 24 fibers.

Reliability

The quality of fiber optic patch cord and connector are critical to reliable optical transmission performance. The product is produced with ISO-9001 certified production facilities and quality control system is applied the process from product design to packaging.

Technical Details

- Maximum number of cassette is six (6).
- The metal parts of closures are resistant to corrosion.
- The product components can withstand the storage temperatures of -30 to +60°c.
- The components of the closures are free from defects that would adversely affect on product performance.
- The splice closure can be installed at temperatures -10 to +50°c.
- The splice closure allow the accommodation of the fibers with a nominal bending radius of 30mm.
- The kit contains all the necessary components for a complete installation.





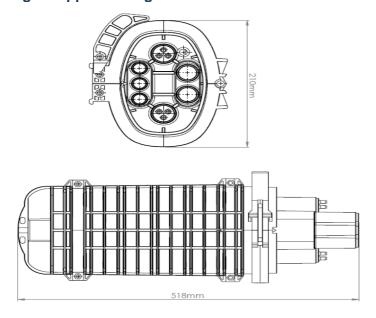
Configuration

Items	Descriptions	Unit	Q'ty
Α	Outer Body	SET	1
В	Splice Tray	EA	6
С	Cable Inlet Port	SET	1
D	Heat Shrinkable Tube	EA	5
E	Splice Tray Band	EA	1
F	Unit Protection Tube	EA	6
G	Aerial Hanger	SET	6
Н	Cable Tie	EA	24
- 1	Branch off Clip	EA	1
J	Band Clamp	SET	1
K	Cleaning Tissue	EA	2
L	Sand Paper	EA	2
М	Silver Foil Tape	EA	4
N	Silica Gel	EA	2
0	Splice Protection Sleeve	EA	144



Fiber Optic Splice Closure

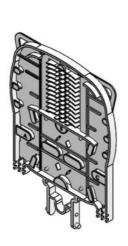
- Dimensions (mm): 522(L)×208(W)×174(H)
- Capacity: up to 144 fibers (for loose tube type cable)
- No. of Enclosed Splice Tray: max. 6pcs
- Efficient cable splicing with dome type body
- Weight: approx. 2.6kg

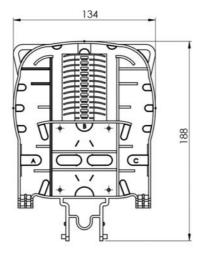




Fiber Optic Splice Tray

- Dimensions (mm): nominal 188(L)×134(W)
- Capacity: Up to 24 fibers (for heat shrinkable sleeve).
- The splice tray can be installed heat shrinkable sleeve.









Mechanical, Environmental and Chemical Test Certification Unless specified specially, the test shall be carried out at a room temperature

Item	Test Conditions	Requirements	Compliance
Compression	Apply a weight of 1000N on 2ft ² area for 15minutes.	No mechanical damage	\checkmark
Cable Torsion	Inner pressure: 0,4 bar Twist the cable at 1m±0.03m point Cycle; CW90°-> CCW180°->CW90°	No mechanical damage	✓
Impact	Free drop of ,1 kg Steel Ball from 1 meter heigth.	No mechanical damage	✓
Vertical Drop	Drop the closure onto a 1/2inch thick concrete floor from 2,0 mt height.	No mechanical damage	✓
Water resistance	Put the closure into a 6 meter depthwater tank for 7days.	No mechanical damage	\checkmark
Temperature and Humidity	Temp. cycle -40~65°C, RH 95%20 Cycle (1cycle is 6 hours)	No mechanical damage, Attenuation change of spliced fibers is max. %10	✓
UV Resistance	Prepare 10 test bar Expose UV lamp: 8 hours 65°C	No reduction of tensile strength Greater than 20%	✓
Chemical Resistance	Inner pressure: 0,4 bar solution: pH2 HCL, NaCl, 10% IGEPAL Submerge for 120 hours into the solution.	No corrosion of mechanical	✓

Packing

The fiber optic splice closure is packed with a complete kit containing all components necessary for installation. Each item is covered with protective materials to prevent scratching or damages during shipping or storage. Complete assembly and installation instructions in English is provided with each packaged unit. The final shipping package has sufficient strength and durability to protect the contents in the process of handling during storage and shipping by land, sea, or air.

TKS-FOM-20: 12F TKS-FOM-21: 24F TKS-FOM-22: 48F TKS-FOM-23: 96F

